

Junction box for use with electric trace heating systems



- Available for use in safe and hazardous areas.
- IP66 rated.
- Enclosures suitable for Gas groups IIA, IIB and IIC.
- Full range of accessories and termination kits available.

INTRODUCTION

The AJB/D Junction Box comprises a cylindrical die cast aluminium enclosure with a threaded cover. The cover incorporates a sealing ring to offer weatherproofing. The enclosure has four lugs with plain holes that are used to fix the enclosure to the mounting surface. Cable entry holes are provided for the accommodation of suitably certified cable glands or stopping plugs between the fixing lugs. External and internal earthing facilities are provided.

The AJB/D Junction Box is fitted with a general purpose terminal block, with maximum permitted dissipated power inside the enclosure is 16.8 W.

The Heat Tracing Authority



SPECIFICATION

TERMINAL BLOCKS:

Weidmuller - Klippon Terminals

Maximum Terminal	83(L) x 33(W) x 26.5(H)
Block Dimensions	

Wire Capacity (mm ²)		Maximum Ratings			
Туре	Min	Max	Volts	Amps	Qty
SAK2.5	0.5	2.5	550	15	10
SAK4	0.5	4.0	550	15	8
SAK6N	0.5	6.0	550	18	6
SAK10	2.5	10	550	37	4
WDU2.5	0.22	2.5	726	15	8
BK3-BK8	0.5	4.0	275	21	1
MK6/3-4-6	0.5	6.0	418	18	1

Entrelec Terminals

Wire Capacity (mm ²)		Maximum Ratings			
Туре	Min	Max	Volts	Amps	Qty
MA2.5/5	0	2.5	380	15	10
M4/6	0	4.0	660	30	8

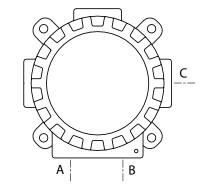
TERMINALS:	Electrical connections 2.5mm ² terminals (incoming/outgoing)		
MAX. POWER DIS	SAPATION: 16.80W		
APPROX VOLUME	: 560cm ³		
APPROVAL DETAIL	LS:		
ATEX - CML 19ATEX1461 IECEx - IECEx CML 17.0113 UKEX - CML 21UKEX11134 EQUIPMENT_MARKING:			
 ☐ II 2 G Ex db IIC T6 Gb Ta= -50°C≤Ta≤+50°C Ex db IIC T4 Gb Ta= -50°C≤Ta≤+60°C 			
INGRESS PROTEC	TION: IP66		
ENCLOSURE:	AJB/D		
Material:	Cast Aluminium		
Finish:	Anodised black, Paint, Powder Coating or Epoxy		
Conduit entries:	3 x 6 - 25mm Diameter		
Dimensions: 130 x 130 x 9			
Weight:	4.3kg		
Protection:	Ex(db)		
Area Suitability:	Zone 1 or 2 IIA or IIB or IIC		

EARTHING:

Internal and external earthing options available.

ENTRIES:

Standard entries are 3 x M20 x 1.5. Alternatives upon request are: M16 x 1.5 and M25 x 1.5. To order Enclosures with alternative entries, please provide a full description of your requirements.

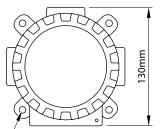


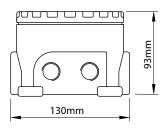
BLANKING PLUGS:

The equipment is not supplied with blanking plugs or cable glands, it is the responsibility of the user to ensure that suitably certified glands/plugs are fitted that do not affect the type of protection. A bottom entry may also be fitted with Peppers type 781D breather / drain plug.

(Sira 10ATEX1307U / IECEx SIR 10.0149U). Only use approved termination methods that are provided.

DIMENSIONS:





Ø7.5mm



Heat Trace Ltd, Mere's Edge, Chester Road, Helsby, Frodsham, Cheshire, WA6 0DJ, England. Tel: +44 (0)1928 726451 www.heat-trace.com

Email: info@heat-trace.com

The information given herein, including drawings, illustrations and schematics are intended for illustration purposes only. Heat Trace Ltd makes no warranties as to its accuracy or completeness and disclaims any liability in connection with its use. Users of Heat Trace Ltd products should make their own evaluation to determine the suitability of each such product for specific applications. In no way will Heat Trace Ltd be liable for any damages arising out of the misuse, resale or use of the product.