Three Way Heat Tracing **Power Junction Box** (R100/3W, R130/3W, R160/3W, R200/3W)

Junction Box for use with a Power Cable and three Heating Cables.

R Series Solution

- Available for use in safe and hazardous areas.
- Enclosures suitable for Gas Group IIA, IIB and IIC.
- Ingress Protection IP66.
- Full range of accessories and termination kits available.

INTRODUCTION

As part of our commitment to innovation in the industry. Heat Trace Ltd is offering a customised Exd solution.

This junction box is designed to accept one power cable and connect to three heater cables.

The junction box can be provided in various sizes, R100 (100mm Dia), R130 (130mm Dia), R160 (160mm Dia) and R200 (200mm Dia) which can be configured/customised based on your equipment.

The junction box may be used in safe areas, or Zone 1 or 2 hazardous areas.

As standard, the enclosure is made of high grade, cast aluminium and painted with RAL 7035 paint. Other options of material for the construction of the enclosure, and paint shade are available on request.



















SPECIFICATION

ENCLOSURE:

Material: Standard Copper Free Aluminium
Paint shade: RAL 7035, light grey
Protection: EX (db) - IP66
Rated voltage: 1.1kV AC / DC

Area suitability: Zone 1 / Zone 2, IIA / IIB / IIC Cable entries: 4 off (1 for power cable,

3 for heat tracing cable)
Earthing: Internal and external earthing

Number of

Terminals: 6 off (2 Live, 2 Neutral & 2 Earth)

APPROVAL DETAILS:

ATEX - CML 23ATEX1502X IECEx - IECEx CML 23.0177X UKCA - CML 23UKEX1503X

EQUIPMENT MARKING:

IECEx:

Gas: Ex db IIC T6/T5 Gb

Dust: Ex tb IIIC T85°C/T100°C Db

-60°C or -20°C<Ta< +45°C / +60°C / +75°C

ATEX/UKCA:

Gas: 🗟 II 2 G D Ex db IIC T6/T5 Gb

Dust: ᠍ II 2 G D Ex tb IIIC T85°C/T100°C Db

-60°C or -20°C <Ta< 45°C/+60°C/

+75°C

STANDARD KIT CONTENT:

- Junction box with specified entries fitted with Din rail, terminal & accessories (terminal, end plate, stopper, shorting link, terminal marker whichever is applicable).
- 2 off stainless steel earthing studs.
- O ring, grub screw, allen key for grub screw.
- Stainless steel certification plate.
- Stainless steel tag plate.
- 2 off M8x12 Stainless nut, bolt and washer sets for mounting.
- · Cable entry marking sticker.
- External earthing stud is fitted with PVC sleeved copper lug.
- Earthing sticker.
- Instruction manual.

SAFE USE:

Only certified cable glands & accessories of required Ex protection shall be used.

Each entry shall have no more than one thread adaptor. Astopping plug shall not be used with a thread adaptor.

If holes or unused cable entry are left open, explosion protection can no longer be guaranteed.

Close open holes using stopping plugs approved for required type of protection.

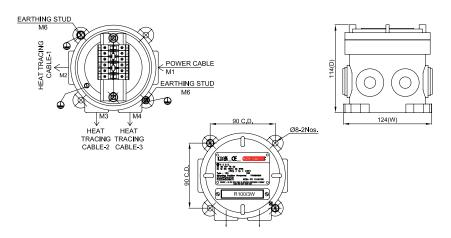
MORE CUSTOMISATION ON REQUEST:

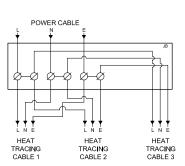
Please ask for price and delivery for the options below:

- Paint shade other than RAL 7035 can be offered on request
- Enclosure stainless steel, cast iron.
- Installation accessories, cable gland for power cable, tracer gland, pipe mounting support bracket & pipe straps.
- Alternate make or type of terminals.

THREE WAY HEAT TRACING POWER JUNCTION BOX

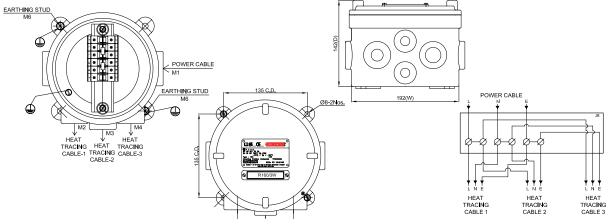
PART NO.: R100/3W*





S/N	Description	Part number*	Power cable size (mm²)	Tightening torque (Nm)	Entry size for** Power cable M1	Entry size for** Heat tracing cable M2
1		R100/3W/2.5/A	3C x 2.5	0.4	M20	M20
2		R100/3W/2.5/B	3C x 2.5	0.4	M20	M25
3	Three way heat	R100/3W/4/A	3C x 4	0.5	M20	M20
4	tracing power	R100/3W/4/B	3C x 4	0.5	M20	M25
5	junction box	R100/3W/6/A	3C x 6	0.8	M20	M20
6	-	R100/3W/6/B	3C x 6	0.8	M20	M25

PART NO.: R160/3W*



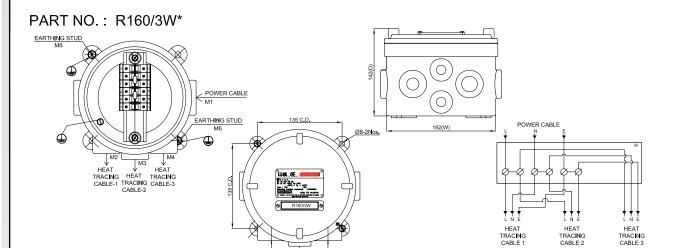
S/N	Description	Part number*	Power cable size (mm²)	Tightening torque (Nm)	Entry size for** Power cable M1	Entry size for** Heat tracing cable M2
1 2	Three way heat tracing power Junction box	R130/3W/10/A R130/3W/10/B	3C x 10 3C x 10	1.2 1.2	M25 M25	M20 M25

^{**} Equivalent NPT entries can be provided on request.

Note: 1) All dimensions are in mm with tolerance of ±5%.

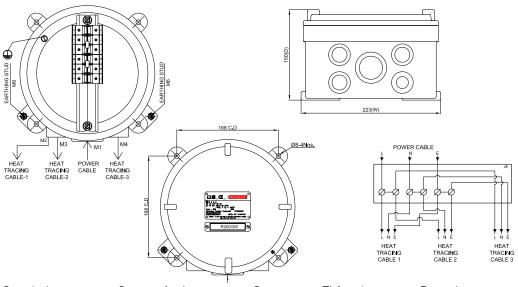
²⁾ External earthing stud is fitted with PVC sleeved copper lug.

THREE WAY HEAT TRACING POWER JUNCTION BOX



S/N	Description	Part number*	Power cable size (mm²)	Tightening torque (Nm)	Entry size for** Power cable M1	Entry size for** Heat tracing cable M2
1	Three way heat	R160/3W/16/A	3C x 16	1.2	M25	M20
2	tracing power	R160/3W/16/B	3C x 16	1.2	M25	M25
3	junction box	R160/3W/25/A	3C x 25	2	M32	M20
4		R160/3W/25/B	3C x 25	2	M32	M25

PART NO R200/3W*



S/N	Description	Part number*	Power cable size (mm²)	Tightening torque (Nm)	Entry size for** Power cable M1	Entry size for** Heat tracing cable M2
1	Three way heat	R200/3W/35/A	3C x 35	2.5	M32	M20
2	tracing power	R200/3W/35/B	3C x 35	2.5	M32	M25

^{**} Equivalent NPT entries can be provided on request.

Note: 1) All dimensions are in mm with tolerance of $\pm 5\%$.

²⁾ External earthing stud is fitted with PVC sleeved copper lug.



Heat Trace Ltd, Mere's Edge, Chester Road, Helsby, Frodsham, Cheshire, WA6 0DJ, England.

Tel: +44 (0)1928 726451

www.heat-trace.com Email: info@heat-trace.com