Splice Junction Box (R100/SB)

Designed to easily connect two Heating Cables together.

R Series Solution

- Available for use in safe and hazardous areas.
- Enclosures suitable for Gas Group IIA, IIB and IIC.
- Ingress Protection IP66.
- Full range of accessories and termination kits available.

INTRODUCTION

As part of our commitment to innovation in the industry, Heat Trace Ltd is offering a Exd solution.

This junction box is designed to splice two heating cables together to complete a circuit. This may be required for modifying existing circuits to add more cable to the circuit, or at strategic locations, for example at a piece of equipment that may be regularly removed for maintenance (e.g filters, pumps etc.).

The splice junction box may be used in safe areas, or Zone 1 or 2 hazardous areas. As standard, the enclosure is made of high grade, cast aluminium and painted with RAL 7035 paint. Other options of material for the construction of the enclosure and paint shade are available on request.

















SPECIFICATION

ENCLOSURE:

Material: Standard Copper Free Aluminium
Paint shade: RAL 7035, light grey
Protection: EX (db) - IP66
Rated Voltage: 1.1kV AC/DC

Area suitability: Zone 1 / Zone 2, IIA / IIB / IIC
Cable entries: 2 off for heat tracing cable
Earthing: Internal and external earthing

Number of

terminals: 3 off (1 Live, 1 Neutral & 1 Earth)

APPROVAL DETAILS:

ATEX - CML 23ATEX1502X
IECEx - IECEx CML 23.0177X
UKCA - CML 23UKEX1503X

EQUIPMENT MARKING:

IECEx:

Gas: Ex db IIC T6/T5 Gb

Dust: Ex tb IIIC T85°C/T100°C Db -60°C or -20°C <Ta</+45°C/+60°C/+75°C

ATEX/UKCA:

Gas: II 2 G D Ex db IIC T6/T5 Gb

Dust: S II 2 G D Ex tb IIIC T85°C/T100°C Db -60°C or -20°C <Ta< +45°C/+60°C

/+75°C

STANDARD KIT CONTENT:

- Junction box with specified entries fitted with Din rail, terminal & accessories (terminal, end plate, stopper, shorting link, terminal marker whichever is applicable).
- 2 off stainless steel earthing stud.
- O ring, grub screw, allen key for grub screw.
- Stainless steel certification plate.
- Stainless steel tag plate.
- 2 off M8 x 12 stainless steel nut, bolt & washer set for mounting.
- · Cable entry marking sticker.
- External earthing stud is fitted with PVC sleeved copper lug.
- Earthing sticker
- Instruction manual

SAFE USE:

Only certified cable glands & accessories of required Ex protection shall be used.

Each entry shall have no more than one thread adaptor. A stopping plug shall not be used with a thread adaptor.

If holes or unused cable entry are left open, explosion protection can no longer be guaranteed.

Close open holes using stopping plugs approved for required type of protection.

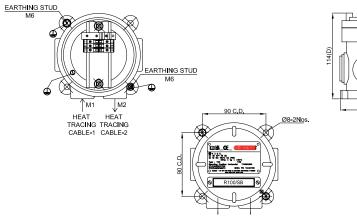
MORE CUSTOMISATION ON REQUEST:

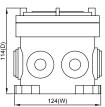
Please ask for price and delivery for the options below:

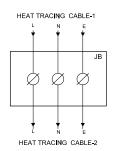
- Paint shade other than RAL 7035 can be offered on request.
- Alternate terminal make or type.
- Enclosure stainless steel or cast iron.
- Installation accessories, cable gland for power cable, tracer gland, pipe mounting support bracket & pipe straps.

SPLICE JUNCTION BOX

PART NO.: R100/SB*







S/N	Description	Part number*	Terminal size (mm)	Tightening torque (Nm)	Entry size for** Heat tracing cable M1 / M2
1		R100/SB/2.5/A	2.5	0.4	M20
2	Splice junction	R100/SB/2.5/B	2.5	0.4	M25
3	box	R100/SB/4/A	4	0.5	M20
4		R100/SB/4/B	4	0.5	M25

^{**} Equivalent NPT entries can be provided on request.

Note: 1) All dimensions are in mm with tolerance of ±5%.

2) External earthing stud is fitted with PVC sleeved copper lug.



 $Heat\ Trace\ Ltd,\ Mere's\ Edge,\ Chester\ Road,\ Helsby,\ Frodsham,\ Cheshire,\ WA6\ ODJ,\ England.$

Tel: +44 (0)1928 726451

www.heat-trace.com

Email: info@heat-trace.com